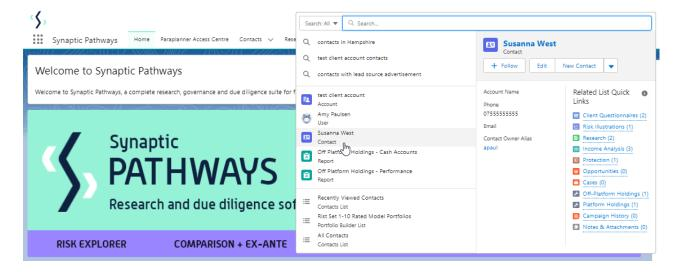
## Comparison & Ex-Ante - Creating within a client record

Last Modified on 10/10/2023 12:25 pm BST

Research can be created directly from the Pathways homepage, through the Research tab and within a Contact record.

To create a comparison with ex-ante scenario within a contact record, either:

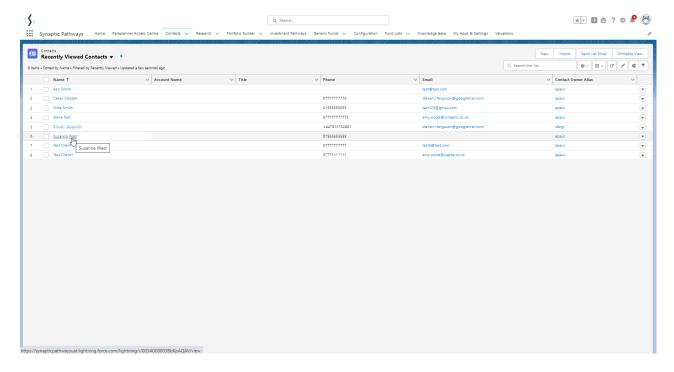
Search for the client in the top search bar:



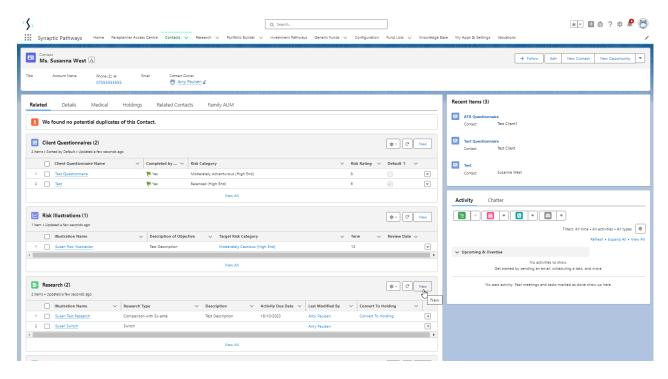
Alternatively, find the client within the **Contacts** tab:



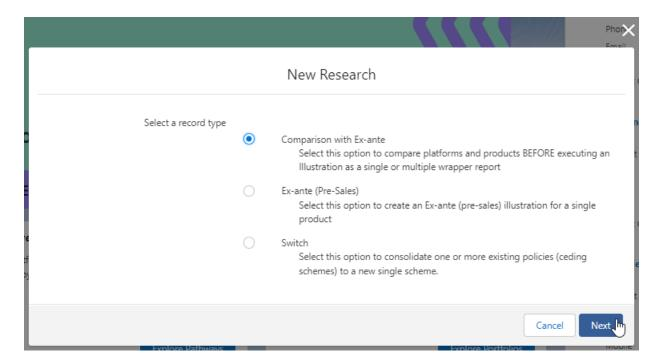
Select the client from the contact list:



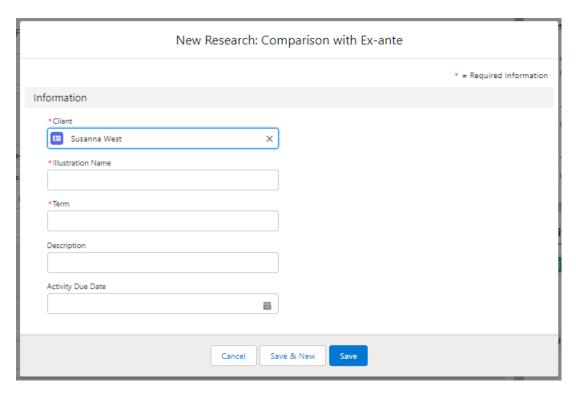
Click **New** within the Research area:



If you would like to run a comparison with an ex-ante report, select the first option. If you wish to create an ex-ante report without the comparison, select the second option:

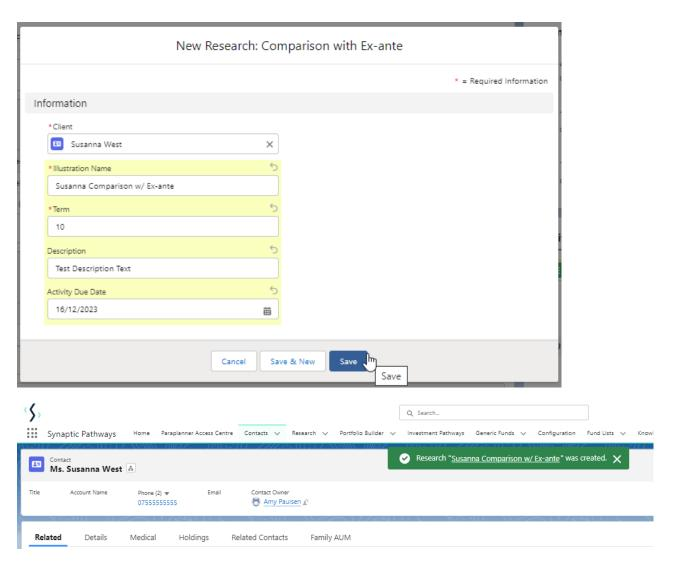


The client field will be populated automatically:



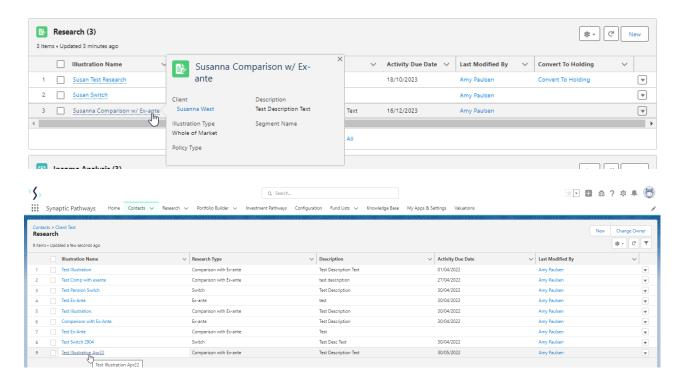
Note - **Client** field will not be completed if research has been created through the Research tab or Homepage.

Complete the remaining fields & Save:



This will add the research to the Research list. Click into the Illustration name to open:

Please note: You may have to view all if it is not listed on the details page.



This	will	take	you	directly	into	the	research